

# SIR KENNETH PRESTON TROPHY 25 – 27 MAY 2024

# ORGANISING AUTHORITY ROYAL YACHT SQUADRON COWES SAILING INSTRUCTIONS

The notation '[DP]' in a rule in the Sailing Instructions means that the penalty for a breach of that rule may, at the discretion of the protest committee, be less than disqualification.

The notation '[NP]' in a rule of the sailing instructions (SIs) means that a boat may not protest another boat for breaking that rule. This changes RRS 60.1(a).

#### 1. RULES

1.1 See Notice of Race (NoR) 1.

#### 2. CHANGES TO SAILING INSTRUCTIONS

2.1 Any change to the Sailing Instructions (SIs) made ashore will be posted by 0900 on the day it will take effect, except that any change to the Schedule of races will be posted by 2000 on the day before it will take effect.

#### 3. COMMUNICATIONS WITH COMPETITORS

- 3.1 Notices to competitors will be posted on the Official Notice Board (ONB). The ONB will be online at www.yachtscoring.com.
- 3.2 The Race Committee (RC) intends to broadcast race information and course information by VHF CH 05 and repeated on the Event Telegram Group. See Addendum B.
- 3.3 On each racing day, the RC will provide a morning briefing by VHF and Telegram at **0900.**
- 3.4 Competitors wishing to communicate with the RC should do so on VHF CH 77.

#### 4. CODE OF CONDUCT

4.1 Competitors and support persons shall comply with reasonable requests from race officials.

#### 5. SIGNALS MADE ASHORE AND AFLOAT


- 5.1 Signals made ashore will be displayed at the RYS Flagstaff and advised on the event Telegram Group.
- 5.2 When Flag AP is displayed ashore, "1 minute" is replaced by "not less than 45 minutes". This changes Race Signals AP.

#### 6. SCHEDULE

- 6.1 See NoR 9.
- 6.2 To alert boats that a race or sequence of races will begin soon, the Orange Starting Line Flag will be displayed with multiple sound signals not less than 5 minutes before the Warning Signal.

#### 7. CLASS FLAGS

The Class Flag is shown below.



#### 8. RACING AREA

8.1 Racing will take place from a Committee Vessel (CV) in the Central and Eastern Solent.

#### 9. COURSES

- 9.1 The courses to be sailed will be a windward / leeward configuration as described in Addendum A.
- 9.2 If only a single windward or leeward mark is present, boats shall leave that mark to port before proceeding to the next mark of the Course.
- 9.3 Soon after the Orange Starting Line Flag is displayed, and before the Warning Signal, the RC Signal Vessel will display the approximate Course, Bearing and Distance to Mark 1. The Course, Bearing and Distance to Mark 1 will also be announced on VHF.
- 9.4 In cross-tide wind conditions, after the first leg, subsequent legs of the course may be 'walked' down tide to achieve reasonable leeward or windward legs.
  - (a) Flag W will be displayed at or before the Warning Signal for a race where the course will be 'walked' down tide.
  - (b) When Flag W has been displayed, no course changes (using flag C) or new marks will be used except when the leg length is being increased or decreased or the course is changed for a wind shift. This changes RRS Race Signals and RRS 33.

#### 10. MARKS

- 10.1 With reference to Addendum A, marks 1, 1a, 4s & 4p will be orange inflatable marks.
- 10.2 The starting mark and the finishing mark will be a **Blue and White** vertical striped inflatable mark.
- 10.3 Change marks will be black marks.
- 10.4 An RC vessel positioned near a mark may display a flag showing the colour of the next mark, except for the final leg to the finish line.

#### 11. OBSTRUCTIONS

- 11.1 All yachts shall comply with <u>Associated British Ports Notice</u> to <u>Mariners No 06 of 2024</u> giving details of a Precautionary Area and Moving Prohibited Zone (MPZ). The MPZ shall rank as an obstruction for the purposes of RRS 19 and 20.
- 11.2 Any official boat in close attendance to a craft in difficulty is an obstruction.

#### THE START

- 12.1 Races will be started using RRS 26 with the Warning Signal made five (5) minutes before the Starting Signal.
- 12.2 The Start Line is between a staff displaying an Orange Flag on the CV at the starboard end and the course side of the Starting Mark at the port end.
- 12.3 Boats whose warning signal has not been made shall avoid the starting area during the starting sequence for other races.
- 12.4 If any part of a boat's hull is on the course side of the Starting Line at her Starting Signal and she is identified, the RC will attempt to hail her sail number on VHF Ch 05 after Flag X has been displayed. Failure to hail her number, failure of her to hear such a hail, or the order in which boats are hailed will not be grounds for a redress for request. This changes RRS 62.1(a).
- 12.5 A boat that does not start within five (5) minutes after her starting signal will be scored Did Not Start without a hearing. This changes RRS A5.1 and A5.2.

#### 13. CHANGE OF THE NEXT LEG OF THE COURSE

- 13.1 When a change of the next leg of the course has been signalled, the RC will lay a new mark (or move the finishing line) and remove the original mark as soon as practicable. When in a subsequent change a new mark is replaced, it will be replaced by an original mark.
- 13.2 The RC may announce details of any change under SI 13.1 using VHF Ch 05.
- 13.3 The position of any mark(s) may be adjusted by up to plus or minus 10 degrees relative to previous location and up to approximately 200 metres to windward or leeward without signalling Flag C, a direction signal, a length signal, a sound signal or announcement using VHF. This changes RRS 33

#### 14. THE FINISH

14.1 The Finishing Line is between a staff displaying a blue flag on the CV and the course side of the Finishing Mark.

#### 15. PENALTY SYSTEM

15.1 See Notice of Race 14.

# 16. TIME LIMITS

16.1 The Mark 1 Time Limit, Race Time Limit (see RRS 35), Finishing Window and the Target Time are shown in the table below.

Mark 1 Time	Race Time	Finishing	Target Race
Limit	Limit	Window	Time
30 mins.	90 mins	20 mins	50-60 mins

- 16.2 If no boat has passed the first mark within the Mark 1 Time Limit, or if no boat has finished within the Race Time Limit, the race will be abandoned.
- 16.3 The Finishing Window is the time for boats to finish after the first boat sails the course and finishes. Boats failing to finish within the Finishing Window, and not subsequently retiring, penalized or given redress, will be scored TLE without a hearing. A boat scored TLE shall be scored points for the finishing place two more than the points scored by the last boat that finished within the Finishing Window. This changes RRS 35, A5.1, A5.2 and A10.

16.4 Failure to meet the Target Race Time will not be grounds for redress. This changes RRS 62.1(a)).

#### 17. HEARING REQUESTS

- 17.1 The Protest Limit is 90 minutes after the last boat in their division has finished the last race of the day or the RC signals no more racing today, whichever is later. This time will be posted on the ONB.
- 17.2 Hearing Forms will be available from the Race Office at the RYS.
- 17.3 Contact mobile phone numbers should be included on the Hearing Form.
- 17.4 Notices will be posted no later than 30 minutes after the protest time limit to inform competitors of the hearings in which they are parties or named as witnesses.
- 17.5 Hearings will be held in the protest room located at the RYS, beginning at the time posted.

#### 18. SCORING

18.1 See Notice of Race 15.

#### 19. SAFETY REGULATIONS

19.1 [DP] A boat that retires from a race shall notify the Race Committee as soon as possible on VHF Ch 77 or by hailing an official regatta support boat or RIB.

#### 20. REPLACEMENT OF CREW OR EQUIPMENT

- **20.1** Substitution of competitors is not allowed without the prior written permission of the RC.
- 20.2 Substitution of damaged or lost equipment is not allowed unless authorised in writing by the RC. Requests for substitution shall be made to the RC at the first reasonable opportunity, which may be after the race.

#### 21. EQUIPMENT AND MEASUREMENT CHECKS

21.1 A boat or equipment may be inspected at any time for compliance with the class rules, notice of race and sailing instructions.

#### 22. SUPPLIED BOATS

22.1 Not used.

#### 23. OFFICIAL VESSELS

- 23.1 Mark laying vessels will be RYS RIBs.
- 23.2 The CV will be a 10m blue hulled motor catamaran Call Sign Castle Two.

### 24. SUPPORT PERSON VESSELS

24.1 See Notice of Race 16.

#### 25. TRASH

25.1 Trash may be placed aboard official or support person vessels.

#### 26. BERTHING

26.1 See Notice of Race 18.

#### 27. LAUNCHING AND HAUL OUT RESTRICTIONS

27.1 See Notice of Race 19.

# 28. DIVING EQUIPMENT AND PLASTIC POOLS

28.1 See Notice of Race 20.

#### 29. PRIZES

29.1 See Notice of Race 24.

#### 30. RISK STATEMENT

30.1 See Notice of Race 22.

# 31. INSURANCE

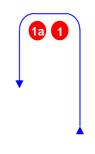
31.1 See Notice of Race 23.

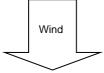
\*\*\*\*\*

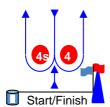
#### **ADDENDUM A – Course configuration.**

# **Course Illustrations - Windward Leeward**

# ΙΑ







# **Course: Leeward finish**

Signal Mark Rounding Order

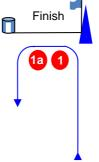
**LA 1** Start – 1 – 1a – Finish.

**LA 2** Start – 1 – 1a – 4s/4p – 1 – 1a – Finish

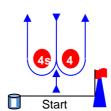
LA 3 Start -1-1a-4s/4p-1-1a-4s/4p-1-1a- Finish.

LA 4 Start -1 - 1a - 4s/4p -1 - 1a - 4s/4p - 1 - 1a - 4s/4p - 1 - 1a - 4s/4p - 1 - 1a - Finish.

# WA







# **Course: Windward Finish**

Signal Mark Rounding Order

**WA 2** Start – 1 – 1a – 4s/4p – Finish

**WA 3** Start - 1 - 1a - 4s/4p - 1 - 1a - 4s/4p -

Finish.

**WA 4** Start - 1 - 1a - 4s/4p - 1 - 1a - 4s/4p - 1 - 1a - 4s/4p - Finish.

**ADDENDUM B – Telegram Instructions.** 



We have set up a <u>Telegram</u> Group for receiving general information from the Race Office and Race Committee.

If you do not already have the Telegram app installed on your device, please follow the instructions below:

- Apple iPhones download and install via the App Store. https://apps.apple.com/app/telegram-messenger/id686449807
- Android Phones download and install via the Google Play Store.
   <a href="https://play.google.com/store/apps/details?id=org.telegram.messenger">https://play.google.com/store/apps/details?id=org.telegram.messenger</a>

To join the Telegram Group please use either the link or the QR code below:

LINK:

https://t.me/+creOZ7lzOjhkNGU0

**QR Code:** 

